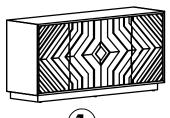
UTTERMOST

ASSEMBLY INSTRUCTION FOR ITEM # 50054



1 Body - 1 pc.



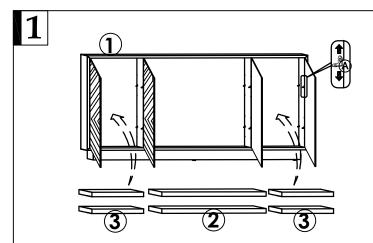
(2)Middle Shelf - 2 pc.



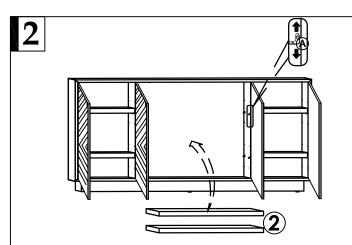
3 Side Shelf - 4 pc.

PAPARARAPA PAPARARA

A Shelf Support - 24 pcs.



NOTE: Install 2 shelf Supports (A) on the right body panel, then put the shelf (No.3) on these installed shelf supports. Slighty lift up the left part of shelf (No.3) then installed another 2 shelf supports on to the left body panel below the shelf (No.3). Repeat this step to install another shelf (No.3).



NOTE: Install 2 shelf Supports (A) on the right body panel, then put the shelf (No.2) on these installed shelf supports.

